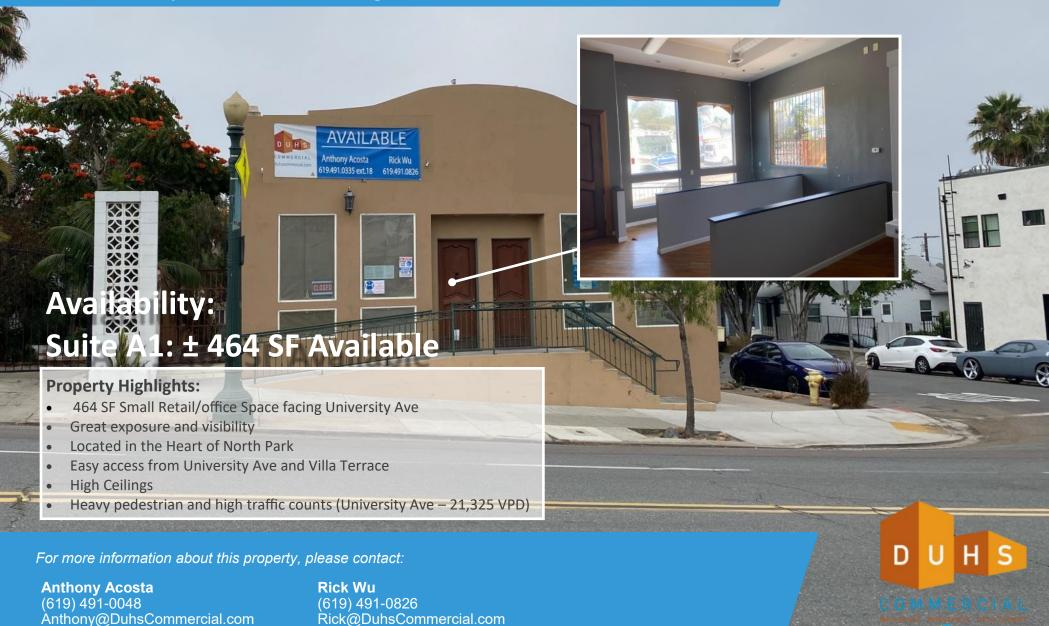
# FOR LEASE

CA License: 01900150


2603 University Ave, Suite A1, San Diego, CA, 92104



CA License: 01495421

### INTERIOR PHOTOS

2603 University Ave, Suite A1, San Diego, CA, 92104





For more information about this property, please contact:

Anthony Acosta (619) 491-0048 Anthony@DuhsCommercial.com CA License: 01900150



### INTERIOR PHOTOS

2603 University Ave, Suite A1, San Diego, CA, 92104





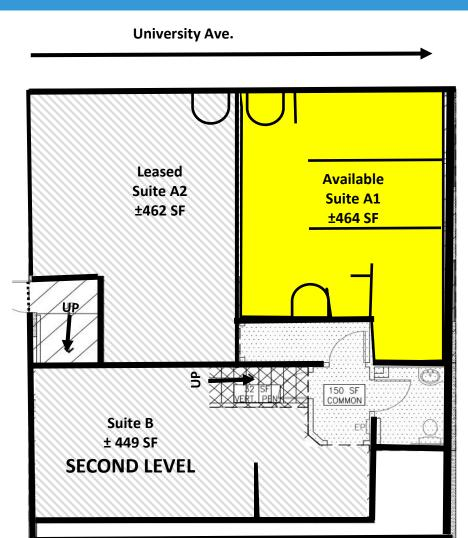
For more information about this property, please contact:

Anthony Acosta (619) 491-0048 Anthony@DuhsCommercial.com CA License: 01900150



#### SPACE PLAN

2603 University Ave, Suite A1, San Diego, CA, 92104



For more information about this property, please contact:

Anthony Acosta (619) 491-0048 Anthony@DuhsCommercial.com CA License: 01900150



AERIAL 2603 University Ave, Suite A1, San Diego, CA, 92104



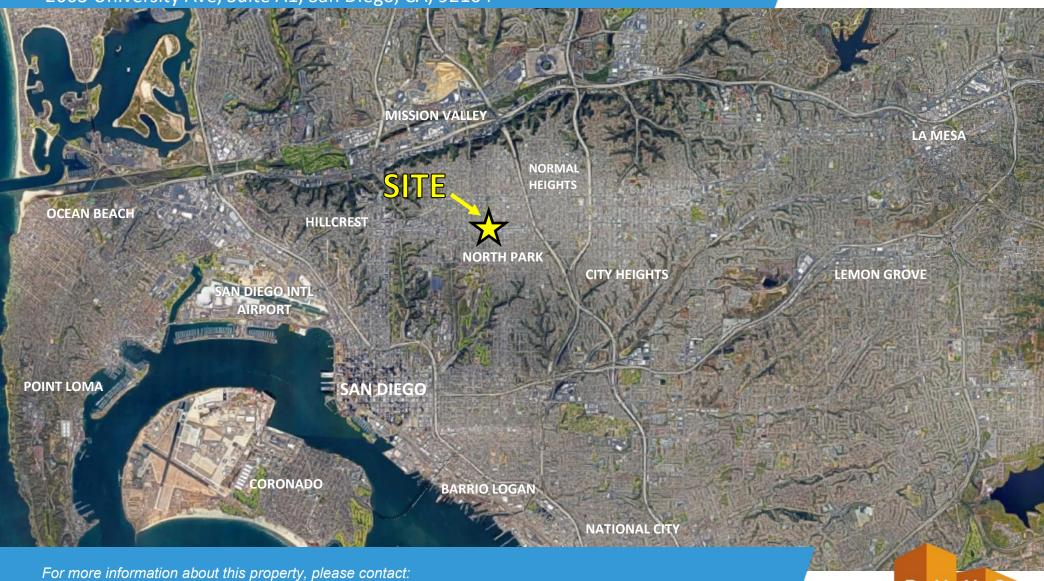
For more information about this property, please contact:

**Anthony Acosta** (619) 491-0048 Anthony@DuhsCommercial.com CA License: 01900150



# REGIONAL MAP

2603 University Ave, Suite A1, San Diego, CA, 92104



Anthony Acosta (619) 491-0048 Anthony@DuhsCommercial.com CA License: 01900150



# DEMOGRAPHICS

2603 University Ave, Suite A1, San Diego, CA, 92104

APAY ATA	1 Mile	3 Mile	5 Mile
Population			ST. H W.
2019 Estimate	45,120	271,017	584,099
2024 Projection	45,904	278,471	603,149
Growth 2019 - 2024	1.74%	2.75%	3.26%
Growth 2010 - 2019	2.40%	-1.26%	4.62%
Median Age	-1.68%	4.07%	7.49%
2019 Population By Race			TO PIE
White	34,421 76.29%	200,2 <mark>07 73.87</mark> %	417, <mark>372 71.46</mark> 9
Black	4,319 9.57%	24,741 9.13%	62,826 10.76%
Am. Indian & Alaskan	617 1.37%	3,706 1.37%	7,851 1.34%
Asian	3,295 7.30%	29,721 10.97%	65,679 11.24%
Hawaiian & Pacific Island	236 0.52%	1,279 0.47%	3,547 0.61%
Other	2,232 4.95%	11,363 4.19%	26,824 4.59%
Population by Hispanic Origin			
Non-Hispanic Origin	31,553 69.93%	168,741 62.26%	361,114 61.82
Hispanic Origin	13,567 30.07%	102,276 37.74%	222,985 38.18
Households	10 3 300		Tun-lin
2019 Estimate	23,826	121,336	224,258
2024 Projection	24,224	125,110	231,717
2010 Census	24,279	113,980	207,980
Growth 2019 - 2024	1.67%	3.11%	3.33%
Growth 2010 - 2019	-1.87%	6.45%	7.83%
2019 Average Household Size	1.90	2.10	2.40
2019 Avg Household Income	\$79,500	\$81,030	\$81,002
2019 Occupied Housing	A A POPULATION OF THE PARTY OF	7	
Owner Occupied	5,922 24.86%	33,991 28.01%	76,188 33.97%
Renter Occupied	17,903 75.14%	87,345 71.99%	148,070 66.03
2019 Median Home Value	\$536,684	\$532,461	\$495,801