
# For Lease

Available:  $\pm 3,021$  SF (can combine up to  $\pm 6,072$  SF)

# Commerce Square

644 E. San Ysidro Blvd, San Ysidro, CA 92173



#### **Anthony Acosta**

Senior Broker Associate | CA License: 01900150

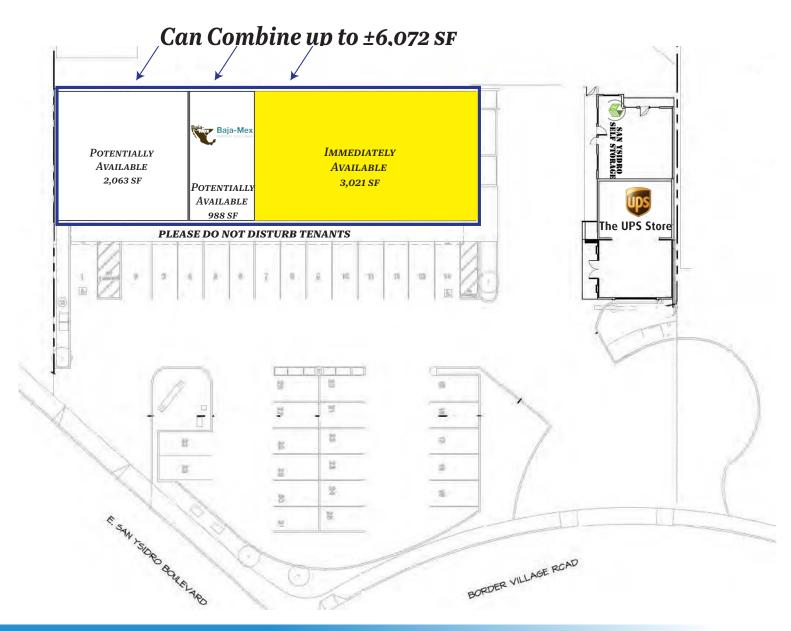
(619) 491-0048 | Anthony@DuhsCommercial.com



- Exceptional visibility on a high-traffic, signalized corner at East San Ysidro Blvd. and Border Village Rd.
- Near PedEast Pedestrian Crossing, boosting foot traffic along East San Ysidro Blvd.
- Prominent Monument Signage; Large monument sign with available panels offers excellent visibility.
- Generous parking ratio of 6 spaces per 1,000 SF.
- · Adjacent to San Ysidro Land Port of Entry, the world's busiest land border crossing, with over 100 million annual crossings.
- Over 50,000 northbound pedestrian crossings daily.
- Tijuana population: 2.3 million+, experiencing economic growth and dense population.
- Immediate freeway access to I-805 & I-5.



#### **Anthony Acosta**



#### **Anthony Acosta**





#### **Anthony Acosta**



# **Commerce Square**

644 E. San Ysidro Blvd, San Ysidro, CA 92173



#### **Anthony Acosta**

Senior Broker Associate | CA License: 01900150 (619) 491-0048 | Anthony@DuhsCommercial.com

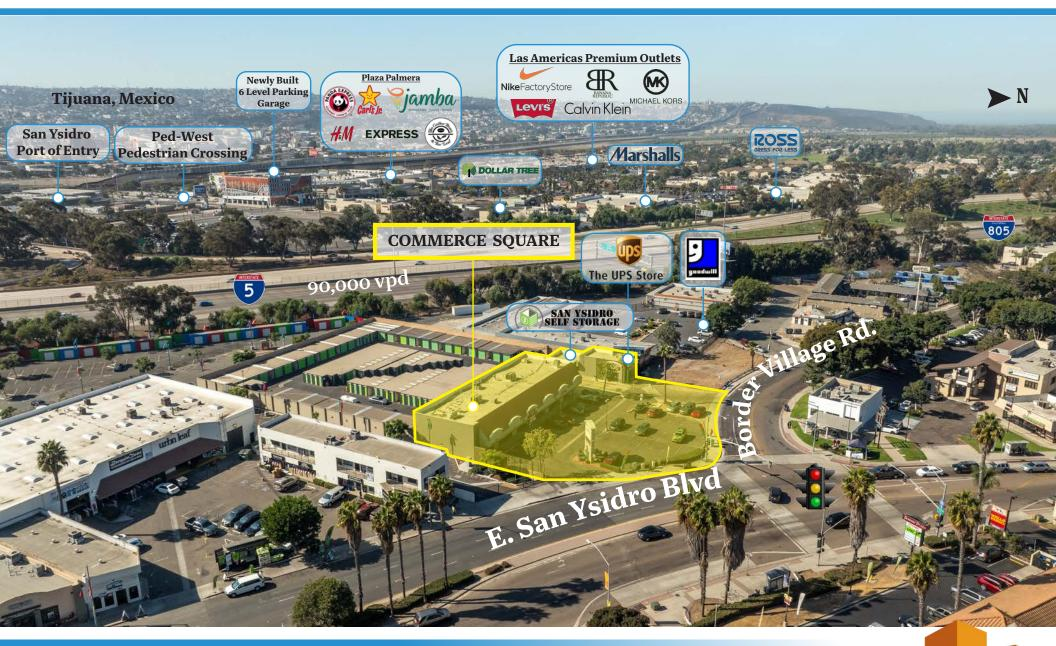


SITE

# **Photos**

## Commerce Square

644 E. San Ysidro Blvd, San Ysidro, CA 92173



#### **Anthony Acosta**



## Commerce Square

644 E. San Ysidro Blvd, San Ysidro, CA 92173



#### **Anthony Acosta**

Senior Broker Associate | CA License: 01900150 (619) 491-0048 | Anthony@DuhsCommercial.com

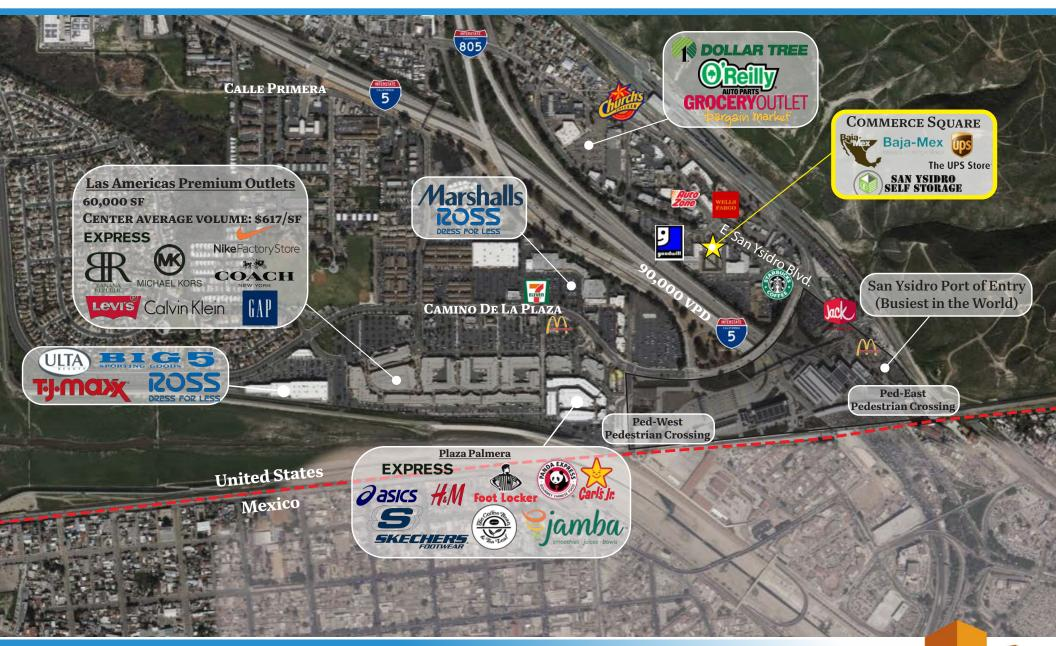


SITE

# **Aerial**

## Commerce Square

644 E. San Ysidro Blvd, San Ysidro, CA 92173



#### **Anthony Acosta**

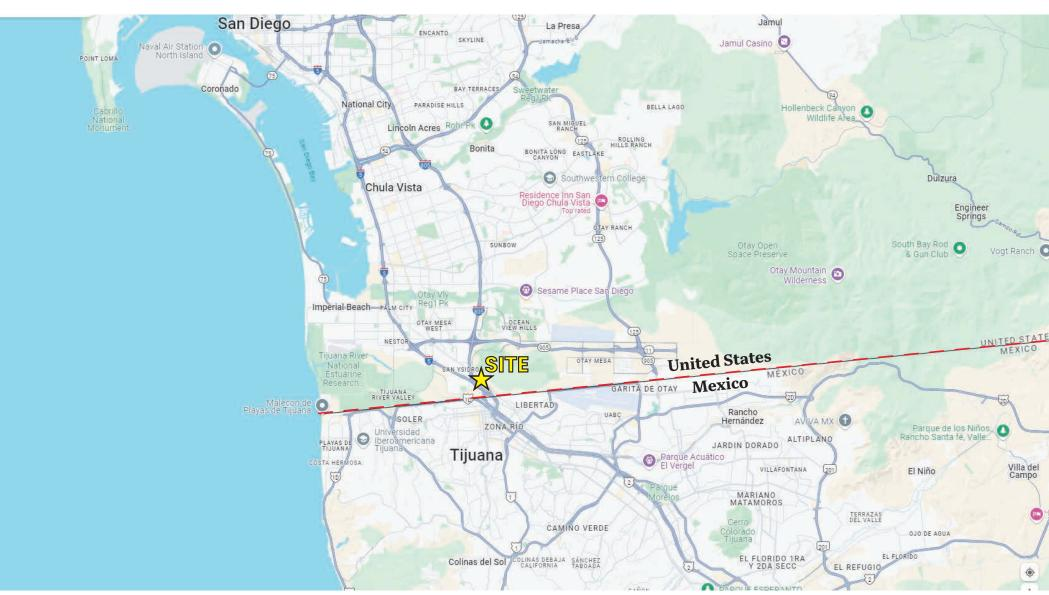
Senior Broker Associate | CA License: 01900150

(619) 491-0048 | Anthony@DuhsCommercial.com



# **Commerce Square**

644 E. San Ysidro Blvd, San Ysidro, CA 92173



#### **Anthony Acosta**

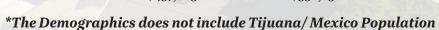


# Demographics

# Commerce Square

644 E. San Ysidro Blvd, San Ysidro, CA 92173

		444				
	1 Mile		<u>3 Mile</u>		<u>5 Mile</u>	
Population:						
2024 Estimate	8,889		76,890		182,554	
2029 Projection	8,721		75,858		180,705	
Median Age	33.20		35.80		36.40	
2024 Population By Race:						
White	1,097	12.34%	11,709	15.23%	33,940	18.59%
Black	184	2.07%	2,847	3.70%	7,534	4.13%
Am. Indian & Alaskan	122	1.37%	1,107	1.44%	2,442	1.34%
Asian	180	2.02%	7,061	9.18%	17,904	9.81%
Hawaiian & Pacific Island	12	.13%	265	.34%	849	.47%
Other	7,293	82.05%	53,900	70.10%	119,885	65.67%
Population by Hispanic Origin:						
Non-Hispanic Origin	642	7.22%	15,996	20.80%	46,919	25.70%
Hispanic Origin	8,247	92.78%	60,894	79.20%	135,635	74.30%
Households:						8
2024 Estimate	2,291		20,583		50,466	
2029 Projection	2,242		20,278		49,849	
2020 Census	2,476		21,545		52,139	
2024 Average Household Size	3.60		3.50		3.40	
2024 Avg Household Income	\$68,928		\$92,807		\$91,359	
2024 Occupied Housing:						
Owner Occupied	522	22.78%	10,994	53.42%	26,443	52.40%
Renter Occupied	1,769	77.22%	9,588	46.58%	24,02347.60%	
2024 Median Home Value	\$457,0	65	\$556,858		\$581,769	
*The Demographics does not include Tijuana / Mexico Population						







# For more information, please contact:

#### **Anthony Acosta**

